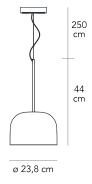


EQUATORE SMALL

Gabriele e Oscar Buratti, 2017

Equatore is a contemporary reinterpretation of the classic lamp with a glass shade. While the traditional abat-jour uses the shade to contain the light source within, in this family of lamps the shade is paradoxically and suggestively empty, with the light being generated by two luminous discs placed inside a central metal band, visible on the shade, that evokes the line of the equator. The light produced by the Leds, thanks to internal screens arranged in layers, is distributed regularly across the surface of the discs, magically illuminating them. The bottom disc directs the light output downward, the upper one illuminates the glass cap for a soft, diffused light. Available in table, floor and ceiling models, in two sizes and two colors: a cooler version in gray with a dark chrome frame, and a warmer version with a transparent dove gray cap and a copper-colored frame.

Suspension lamp with diffused light dimmable 1-10 V generated by led inserted into two overlapping polycarbonate discs. The bottom disc directs the light output downward, the upper one illuminates the glass cap. Painted metal frame. Diffuser made of transparent and coloured glass. Steel suspension cable. Black power cable. Ceiling rose made of white painted metal. Integrated led.



MADE IN

ΙT

ALIMENTATION CABLE

Black

DIMMER

Dimmable

CERTIFICATIONS
CERTIFICATIONS

COLOR

MATERIAL DESCRIPTION

glass, metal

COLOR DESCRIPTION SKU

matt gold

GROUP TENSION

Integrated Led

ENERGY CLASS

F

LIGHT SOURCE

LED 25W (2700K, CRI>90, 2900Lm)

SKU

F43908015000LE

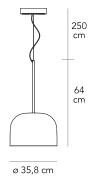


EQUATORE MEDIUM

Gabriele e Oscar Buratti, 2017

Equatore is a contemporary reinterpretation of the classic lamp with a glass shade. While the traditional abat-jour uses the shade to contain the light source within, in this family of lamps the shade is paradoxically and suggestively empty, with the light being generated by two luminous discs placed inside a central metal band, visible on the shade, that evokes the line of the equator. The light produced by the Leds, thanks to internal screens arranged in layers, is distributed regularly across the surface of the discs, magically illuminating them. The bottom disc directs the light output downward, the upper one illuminates the glass cap for a soft, diffused light. Available in table, floor and ceiling models, in two sizes and two colors: a cooler version in gray with a dark chrome frame, and a warmer version with a transparent dove gray cap and a copper-colored frame.

Suspension lamp with diffused light dimmable 1-10 V generated by led inserted into two overlapping polycarbonate discs. The bottom disc directs the light output downward, the upper one illuminates the glass cap. Painted metal frame. Diffuser made of transparent and coloured glass. Steel suspension cable. Black power cable. Ceiling rose made of white painted metal. Integrated led.



MADE IN

ALIMENTATION CABLE

Black

DIMMER

Dimmable

CERTIFICATIONS C€IIIP20 ®

COLOR

MATERIAL DESCRIPTION

glass, metal

COLOR DESCRIPTION SKU

matt gold

GROUP TENSION

Integrated Led

ENERGY CLASS

LIGHT SOURCE

LED 40W (2700K, CRI>90, 4500Lm)

SKU

F43908515000LE

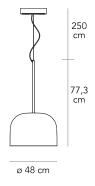


EQUATORE LARGE

Gabriele e Oscar Buratti, 2017

Equatore is a contemporary reinterpretation of the classic lamp with a glass shade. While the traditional abat-jour uses the shade to contain the light source within, in this family of lamps the shade is paradoxically and suggestively empty, with the light being generated by two luminous discs placed inside a central metal band, visible on the shade, that evokes the line of the equator. The light produced by the Leds, thanks to internal screens arranged in layers, is distributed regularly across the surface of the discs, magically illuminating them. The bottom disc directs the light output downward, the upper one illuminates the glass cap for a soft, diffused light. Available in table, floor and ceiling models, in two sizes and two colors: a cooler version in gray with a dark chrome frame, and a warmer version with a transparent dove gray cap and a copper-colored frame.

Suspension lamp with diffused light dimmable 1-10 V generated by led inserted into two overlapping polycarbonate discs. The bottom disc directs the light output downward, the upper one illuminates the glass cap. Painted metal frame. Diffuser made of transparent and coloured glass. Steel suspension cable. Black power cable. Ceiling rose made of white painted metal. Integrated led.



MADE IN

ALIMENTATION CABLE

Black

DIMMER

Dimmable

CERTIFICATIONS
CERTIFICATIONS

COLOR

MATERIAL DESCRIPTION

glass, metal

COLOR DESCRIPTION SKU

matt gold

GROUP TENSION

Integrated Led

ENERGY CLASS

F

LIGHT SOURCE

LED 60W (2700K, CRI>90, 6600Lm)

SKU

F43909015000LE